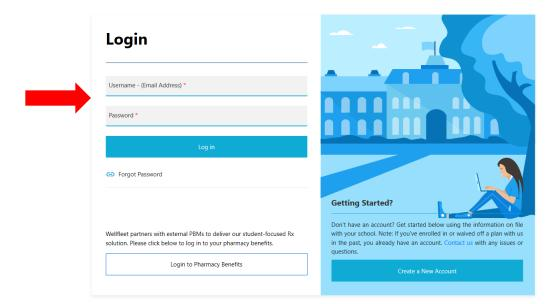


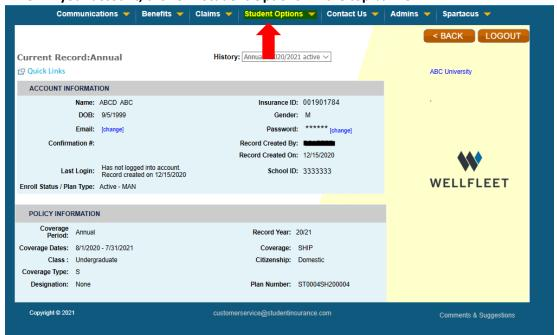
How to obtain an ID Card

1. Login to your Wellfleet Account:

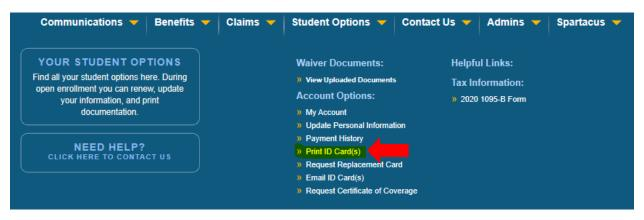




2. When in your account, click on "Student Options" in the top banner:



3. Click on "Print ID Card(s):



4. Now you will be able to Print or Email ID Card:

